








4-Step Self-cleaning

From dewing, frosting, defrosting, drying and 132°F sterilizing. Deep Clean utilizes water molecules in the air to clean away dust, dirt, and other impurities. The auto program is efficient, easy, and a superior way to enjoy cleaner air - just click the button.







6-in-1 filter system includes sliver ion filter, active carbon filter, catechin filter, photocatalyst filter, anti-dust static filter, and vitamin C filter, which keeps the bacteria away.

Silver ion Filter

Anti-dust static Filter

Active Carbon Fiter

Catechin Filter

Photocatalyst Filler

Vitamin C Filter

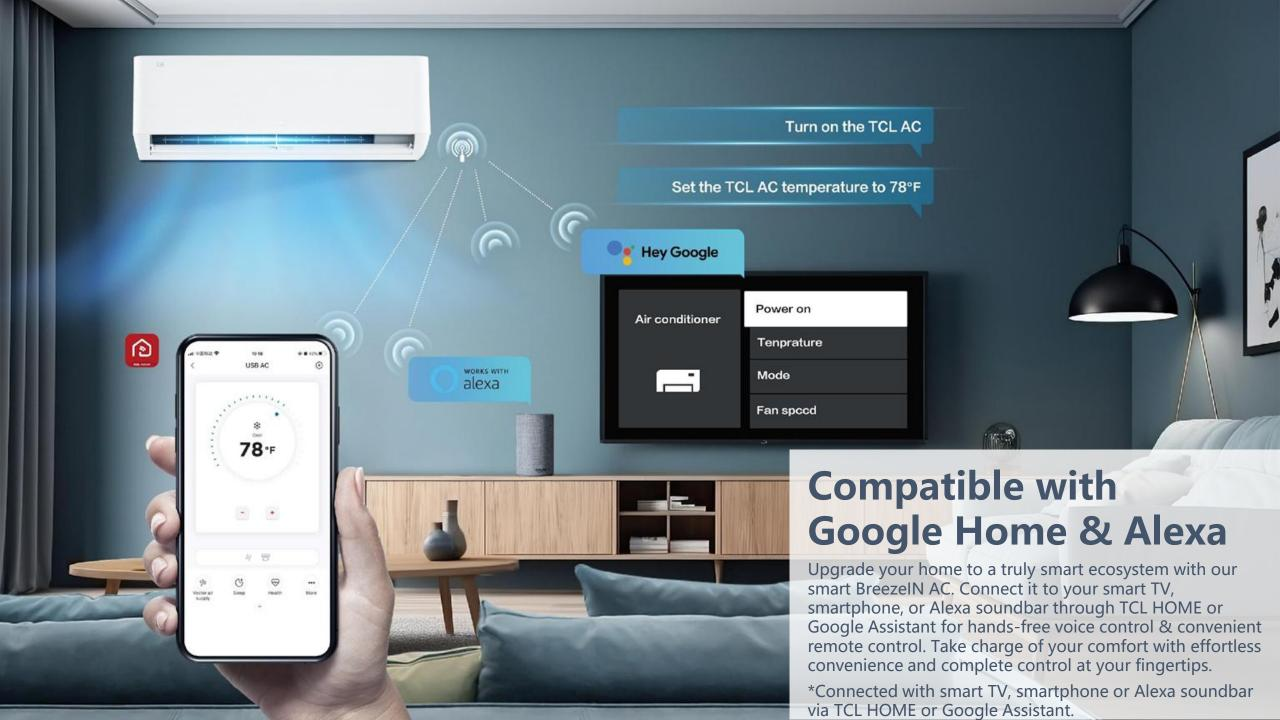


High Energy Efficiency



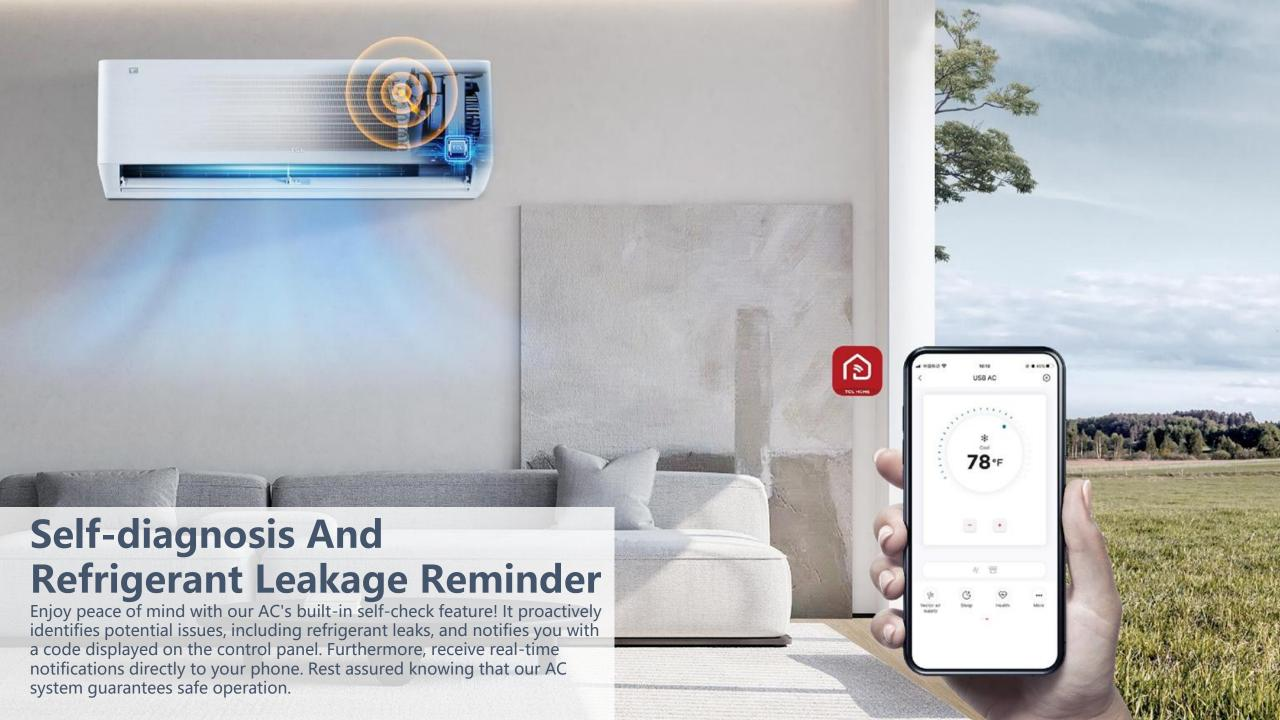
3 Energy-saving Levels





Smart Filter Blockage Reminder Our air conditioner keeps you informed on filter cleanliness. When the filter is full, the AC displays "CL" and sends a reminder through TCL Home app.







Easy Disassembly And Cleaning

Cleaning and disassembling an air conditioner is not as complicated as imagined, and it can be completed in three steps:

Step 1: Remove the antibacterial and antifungal filter

Operation: Pull up the handle on both sides of the filter.

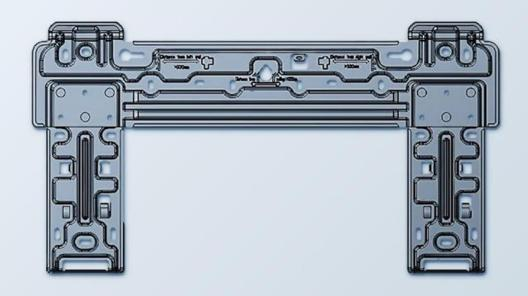
Step 2: Remove the dual-layer air guide plate Operation: Hold the linkage and twist it upward to remove the dual-layer air guide plate.

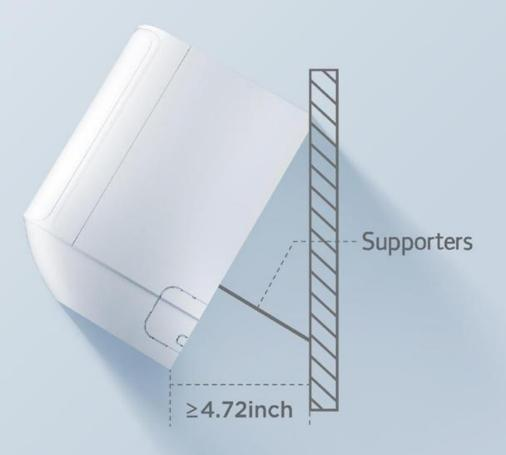
Step 3: Remove the Gentle Breeze blades Operation: Gently pull the Gentle Breeze blades to disassemble and clean them.



Easy installation

 π design supporter allows the BreezelN to hang on and move easily for installation. To free the hands of installer and help them finish the work fast. (*Supporter is available in product package.)









10% Larger Space for Piping



Visible Buckle for Easy installation/Uninstallation



≥6.6inch Larger Space for Piping Connection




Hole for Easy Wiring


Easy Maintenance Quick Replacement of PCB

Only 3 Steps

- ◆ Open Front Panel
- ◆ Take Off PCB Box Cover
- ◆ Take Out PCB for Replacement



Only 3 Steps



Open Front Panel



Take Off PCB Box Cover



Take Out PCB for Replacement



Shower-style Cooling

Directed-upward airflow showers down from the ceiling to create immersive cooling.

Smart Airflow

Rising-style Heating

Warm and humidity-optimized airflow rises back up from the floor evenly.